



ANNUAL GENERAL MEETING 21 JUNE 2024



This presentation has been prepared by Equitativa (Dubai) Limited ("Equitativa") as the manager of Emirates REIT (CEIC) PLC ("Emirates REIT" or the "REIT").

This presentation is provided for informational purposes only and is not investment advice, a solicitation for an investment or the invitation for an investment. Whilst every care has been taken in relation to the accuracy of the information herein, this information is in summary form and does not purport to be complete and therefore no warranty is given or implied. Recipients should obtain independent legal and financial advice before making any investment decision that relies on this information.

This presentation may contain certain 'forward-looking' statements. Such statements reflect current views on, among other things, markets, activities and prospects. Such 'forward-looking' statements can sometimes, but not always, be identified by their reference to a date or point in the future or the use of 'forward looking' terminology, including terms such as 'believes', 'estimates', 'anticipates', 'expects', 'forecasts', 'intends', 'plans', 'projects', 'goal', 'target', 'aim', 'may', 'will', 'would', 'could', 'should' or similar expressions or in each case their negative or variations or comparable terminology. Other than in accordance with legal and regulatory obligations, neither Equitativa nor the REIT intend or undertake to update or revise forward-looking statements to reflect any changes in its expectations or market conditions or any changes in information, events, conditions or circumstances on which any such statement is based.

By their nature, forward-looking statements involve inherent risks and uncertainties because they relate to future events and circumstances which may or may not occur and may be beyond our ability to control or predict. Therefore they should be regarded with caution. Important factors that could cause actual results, performance or achievements of the REIT to differ materially from any outcomes or results expressed or implied by such forward-looking statements include, among other things, general business and economic conditions globally, industry trends, competition, changes in government and other regulation, including in relation to the environment, health and safety, changes in political and economic stability, changes in occupier demand and tenant default and the availability and cost of finance. Such forward-looking statements should therefore be construed in light of such factors.

Forecasts and hypothetical examples are subject to uncertainty and contingencies outside of Emirates REITs' control. Past performance is not a reliable indication of future performance.







Abdulla Al Hamli Chairman



Sylvain Vieujot Executive Deputy Chairman



Thierry Delvaux Senior Executing Officer



AGM 2024



Ross McLaughlin Head of Real Estate



Moeen Sheikh Chief Finance Officer



MARKET OVERVIEW

- **PORTFOLIO OVERVIEW**
- OPERATIONAL HIGHLIGHT
- FINANCIAL HIGHLIGHT

LOOKING AHEAD











MARKET OVERVIEW



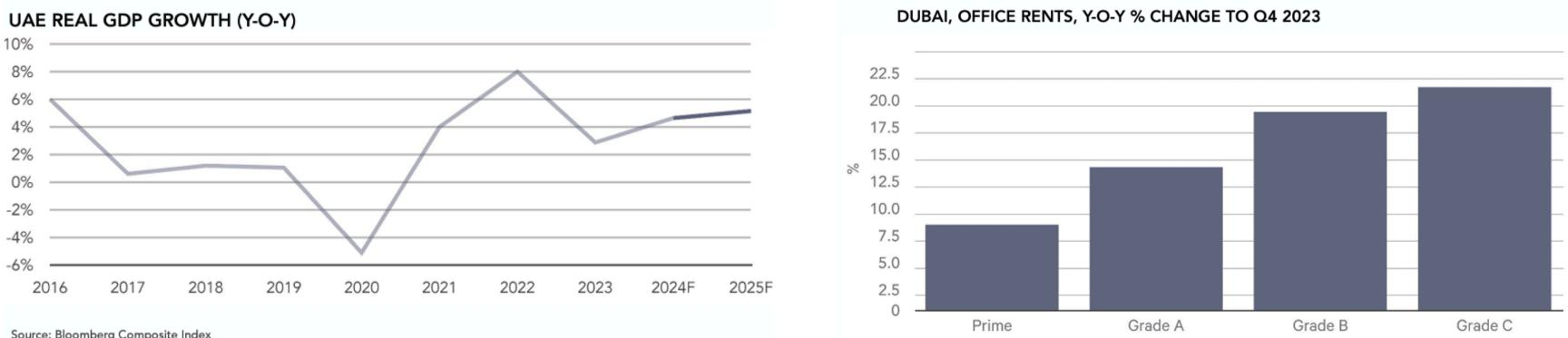
ECONOMY

- Tourism, construction, real estate, transportation and manufacturing driving growth
- Supported by government investment in infrastructure
- New residency and ownership laws contributing to lifestyle and business growth
- Hospitality, retail and leisure buoyed by visitors
- Real GDP grew 3.0% in 2023 (non-oil GDP: 5.6%)
- Low inflation (3.3%) and high fiscal balance (5% of GDP)
- Corporate tax to boost government revenue

OFFICE

- Strong occupier demand, especially in freezones. • Prominent sectors include pharma and financial services. • International companies entering Dubai market. • Limited supply of quality space resulted in rental growth. • 8.0%, 13.3%, 18.2% and 20.3% growth in rental rates for Prime, Grade A, Grade B and Grade C stock, respectively. • Rents for Prime, Grade A and Grade B and Grade C at AED250,

- AED182, AED150 and AED126 / sqft / annum



Source: Bloomberg Composite Index



RETAIL

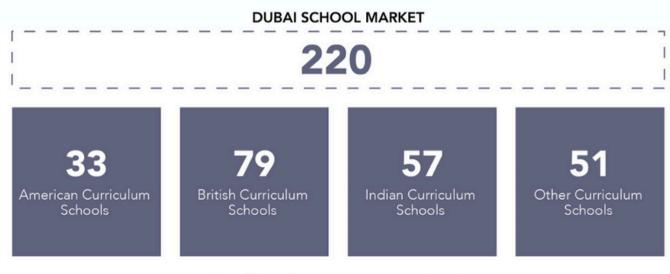
- Limited supply of new retail space as market continues to absorb oversupply of past years
- 123k sqm GLA added in 2023, with 160k sqm expected in 2024.
- Population growth, economic and tourism growth increasing spend, sales and demand for good locations.
- Growth in new local concepts and market entrants also feeding demand.
- City-wide occupancy rates reached 84%, and the market has experienced rental growth of 17.6% in 2023.

EDUCATION

- 220 schools operating in Dubai for the 2023-2024 academic year (17 curricula / 365,000 students).
- Demand supported by strong population increase (+100,000, to reach 3.65 million in Dubai) in 2023.
- Dubai population forecast to reach 5.8 million by 2040, creating more demand for schools long term.
- Dubai's Economic Agenda (D33) aims to position the city as one of the world's top global locations, attracting families to reside in Dubai long term, supporting increased school enrolment figures.



DUBAI RETAIL MARKET: TOTAL STOCK, EXPECTED DELIVERIES & RENTAL RATES





• 39,000 new school enrollments.

As of Academic Year 2023 - 2024 **Dubai Schools**





OPERATIONAL HIGHLIGHTS





PORTFOLIO VALUE

USD 951m AED 3.5bn

COMMERCIAL

- 1 Index Tower
- 2 Office Park
- 3 Loft Offices
- 4 Building 24
- 5 Indigo 7
- 6 European Business Center

RETAIL

7 Index Mall8 Trident Grand Mall

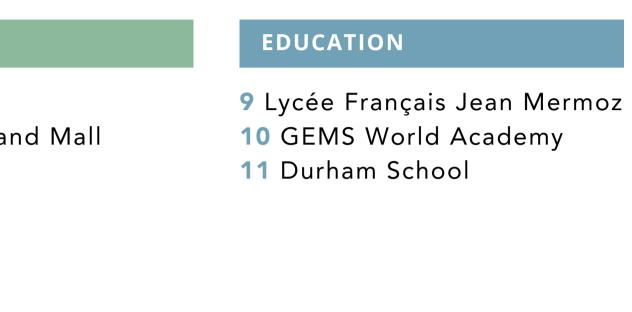
NET ASSET VALUE

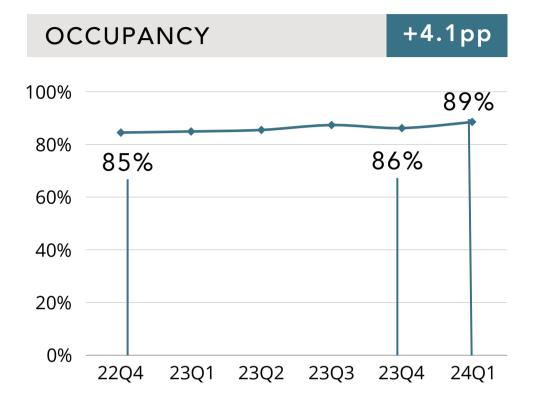
USD 1.64 per share

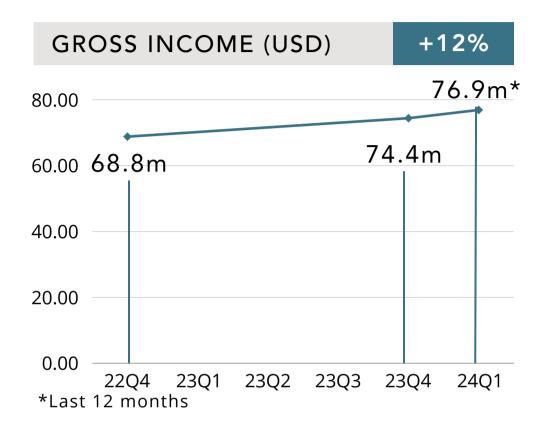


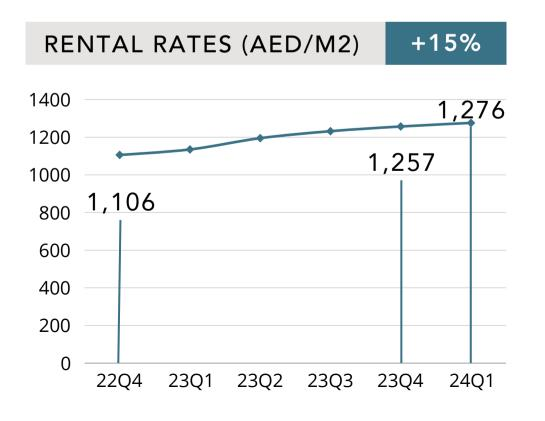
PORTFOLIO OVERVIEW

As at 31 March 2024





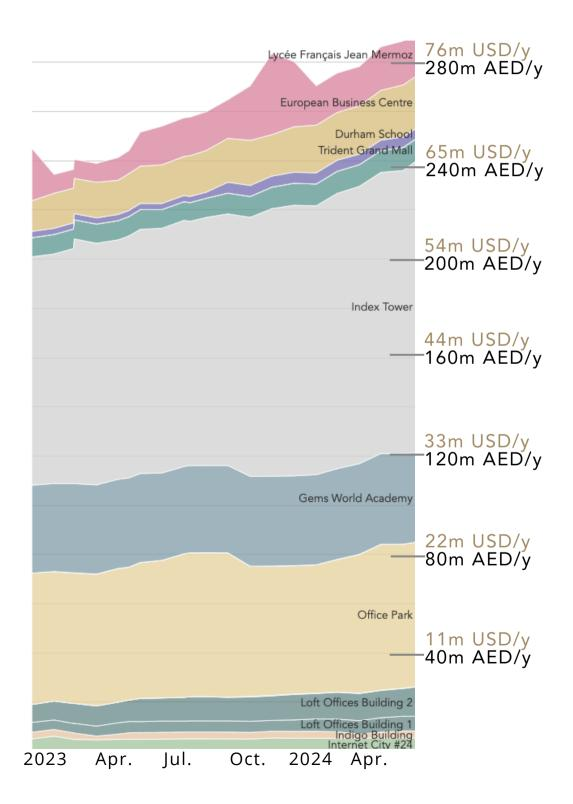




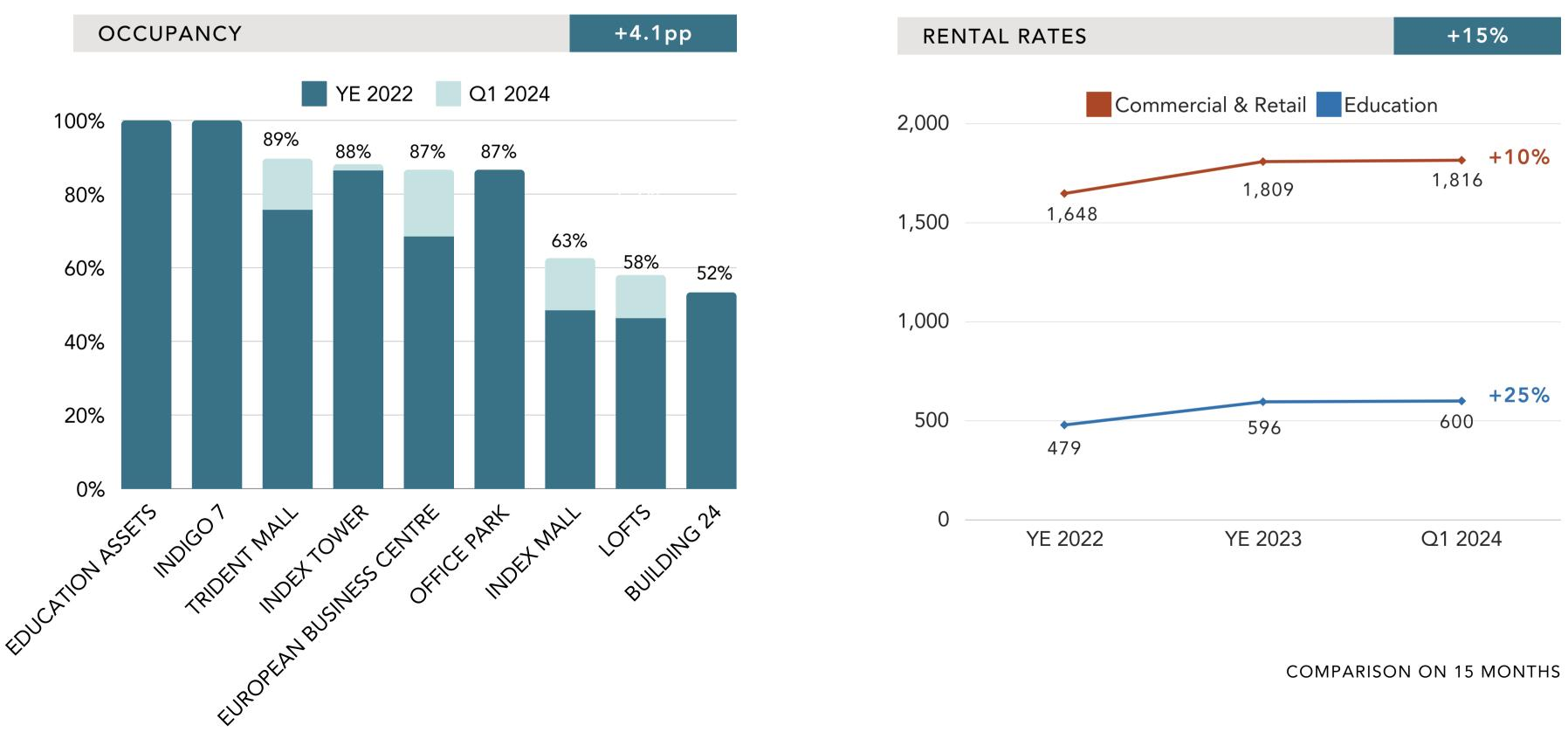




ANNUALIZED RENTS CONTRIBUTIONS



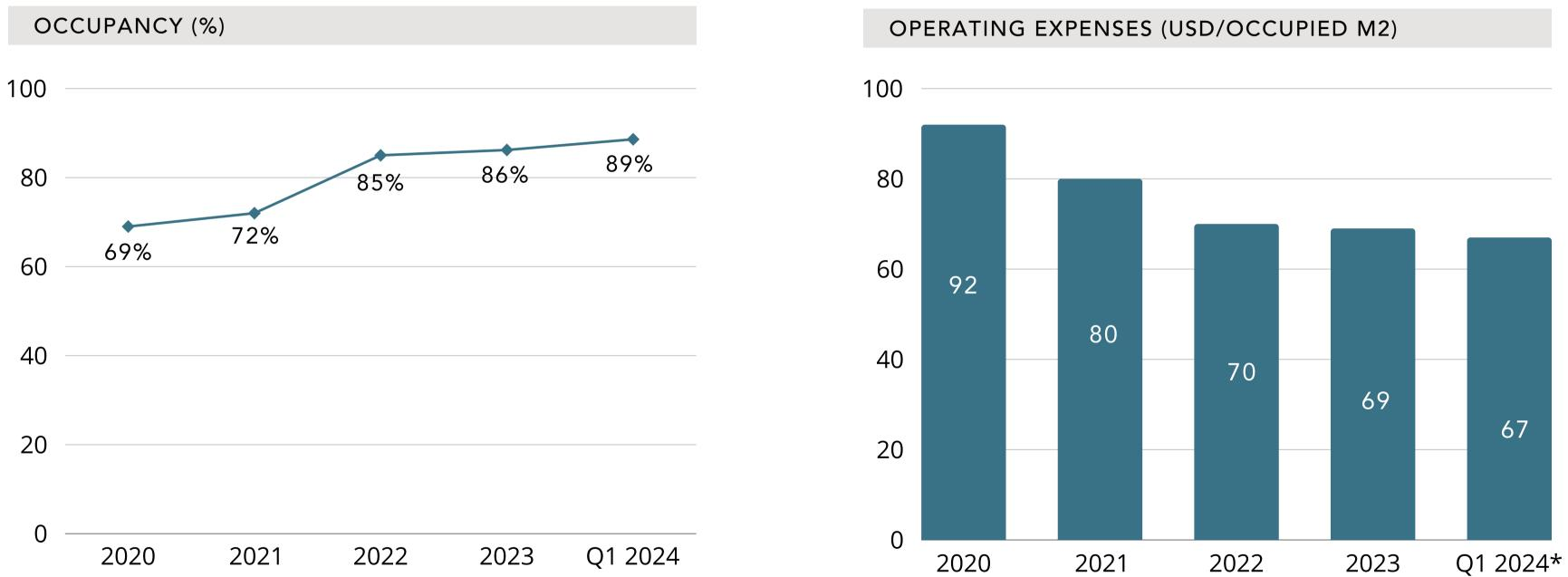
PORTFOLIO **PERFORMANCE**





As at 31 March 2024

OPERATING EXPENSES MANAGEMENT









FINANCIAL HIGHLIGHTS

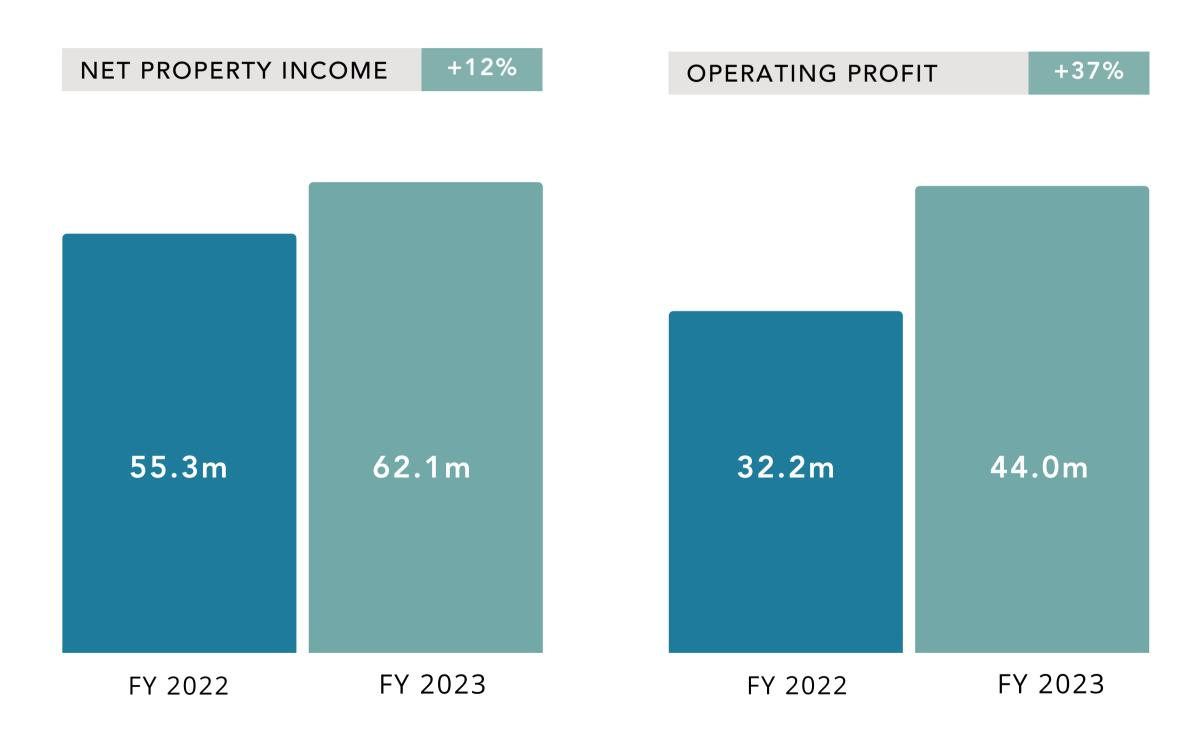


INCOME AND EARNINGS - FY 2023

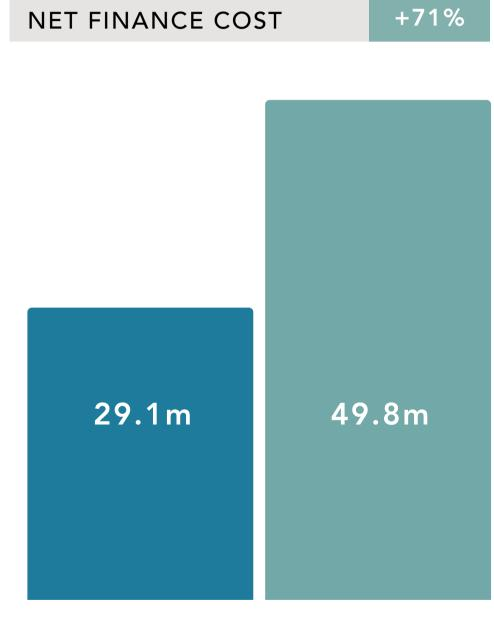
IN USD M, FOR THE YEAR ENDED	31 DEC 2023	31 DEC 2022	VARIANCE - Y-O-Y
TOTAL PROPERTY INCOME	74.4	67.3	+10%
PROPERTY OPERATING EXPENSES	(12.3)	(12.0)	+2.5%
NET PROPERTY INCOME	62.1	55.3	+12%
FUND EXPENSES	(16.6)	(21.7)	-24%
ALLOWANCE FOR EXPECTED CREDIT LOSS	(1.5)	(1.4)	+4.4%
OPERATING PROFIT / EBITDA	44.0	32.2	+37%
NET FINANCE COST	(49.8)	(29.1)	+71%
(LOSS) / PROFIT BEFORE FAIR VALUATION / FUNDS FROM OPERATIONS (FFO)	(5.7)	3.2	-281%
NET UNREALIZED GAIN ON REVALUATION	132.9	78.8	+69%
PROFIT FOR THE YEAR	127.2	82.0	+55%
FFO PER SHARE (USD)	(0.018)	0.010	-281%
EARNINGS PER SHARE (USD)	0.398	0.257	+55%



INCOME AND EARNINGS - FY 2023



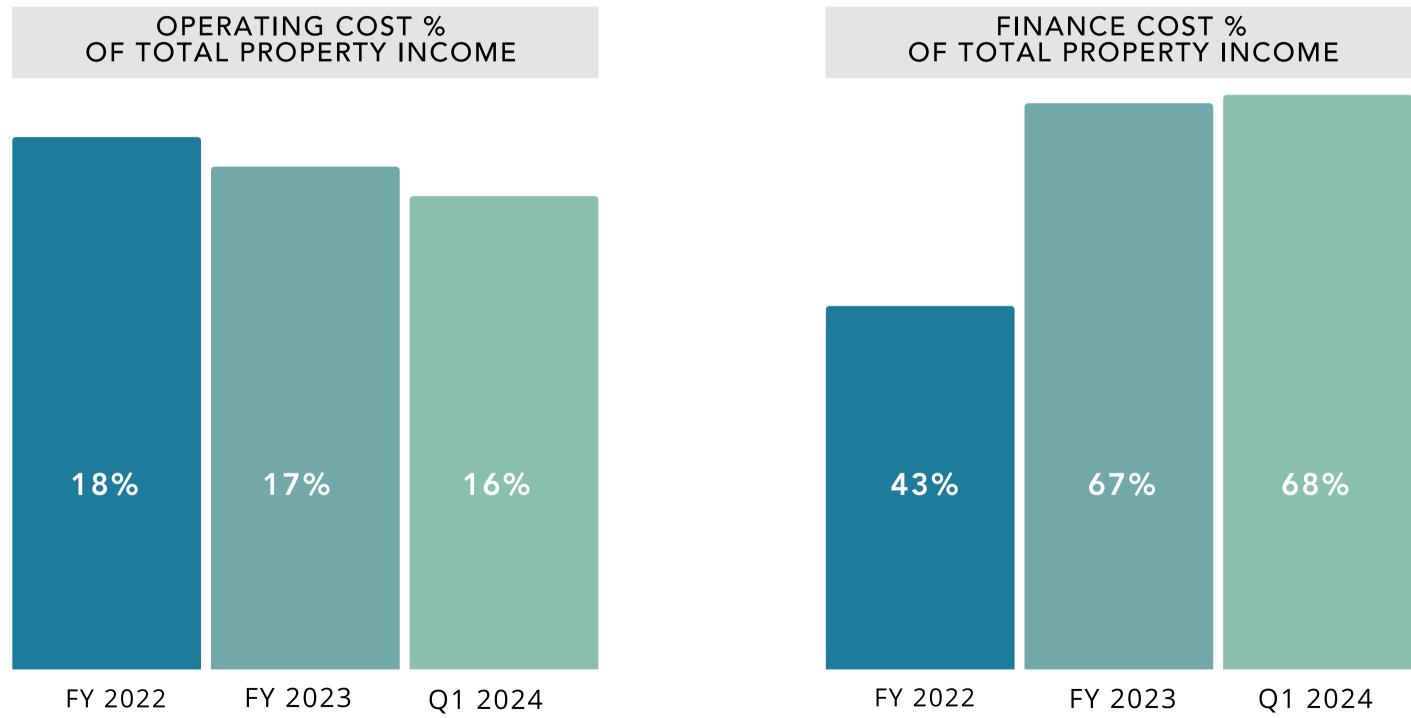




FY 2022

FY 2023

INCOME AND EARNINGS





FINANCIAL HIGHLIGHTS

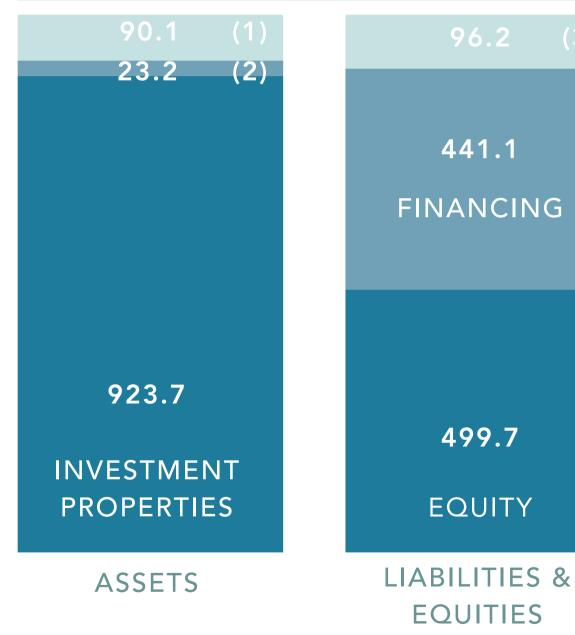
BALANCE SHEET OVERVIEW - FY 2023

IN USD M, AS AT	31 DEC 2023	31 DEC 2022	VARIANCE
INVESTMENT PROPERTIES – FAIR VALUE	923.7	784.9	+18%
CASH AND CASH EQUIVALENTS	23.2	47.0	-51%
TOTAL ASSETS	1,037.0	929.6	+12%
ISLAMIC FINANCING	441.1	462.9	-4.7%
TOTAL LIABILITIES	537.3	557.0	-3.5%
NET ASSET VALUE	499.7	372.6	+34%
NAV PER SHARE (USD)	1.57	1.17	+34%
FTV (%)*	43%	50%	- 7 p.p.

(*) FINANCING TO ASSET VALUE







(1) RECEIVABLES & OTHERS(2) CASH & EQUIVALENT

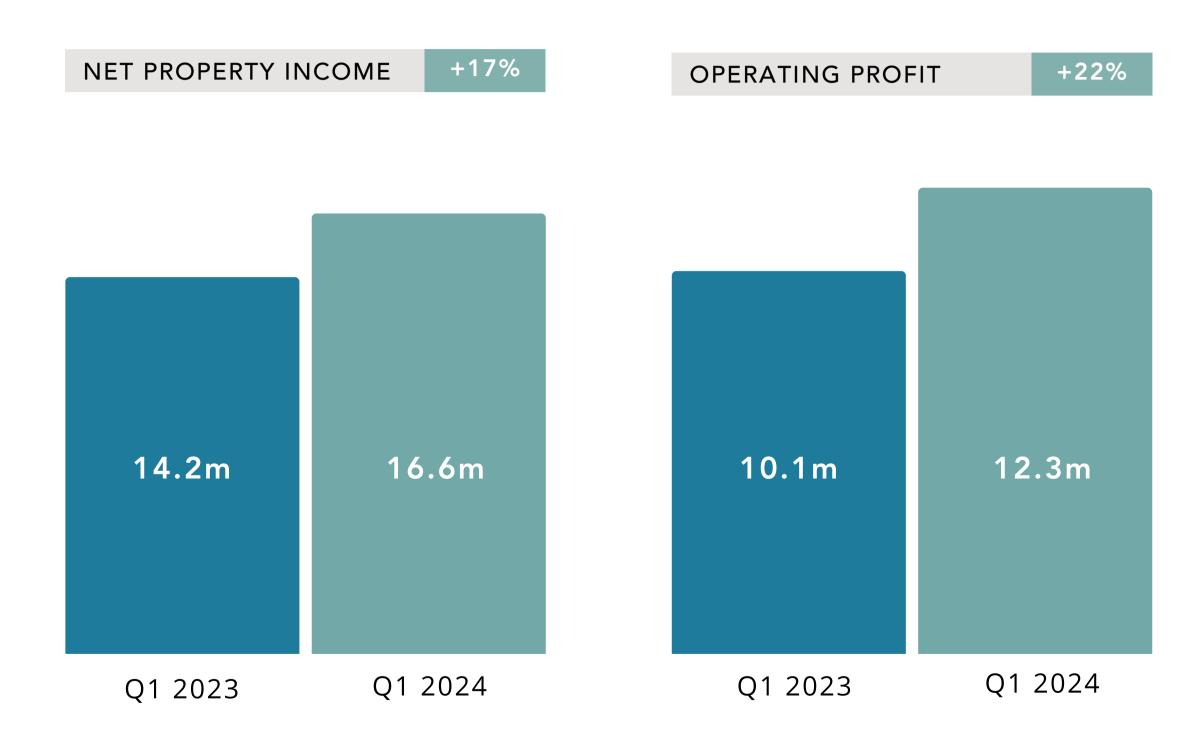
(3) PAYABLES & OTHERS

INCOME AND EARNINGS - Q1 2024

IN USD M, FOR THE QUARTER ENDED	31 MAR 2024	31 MAR 2023	VARIANCE - Y-O-Y
TOTAL PROPERTY INCOME	19.7	17.2	+15%
PROPERTY OPERATING EXPENSES	(3.1)	(3.1)	+1.3%
NET PROPERTY INCOME	16.6	14.2	+17%
FUND EXPENSES	(4.3)	(3.7)	+16%
ALLOWANCE FOR EXPECTED CREDIT LOSS	(0.0)	(0.4)	-95%
OPERATING PROFIT / EBITDA	12.3	10.1	+22%
NET FINANCE COST	(13.4)	(12.8)	+4.6%
(LOSS) / PROFIT BEFORE FAIR VALUATION / FUNDS FROM OPERATIONS (FFO)	(1.1)	(2.7)	+61%
NET UNREALIZED GAIN ON REVALUATION	25.9	10.3	+151%
PROFIT FOR THE PERIOD	24.8	7.6	+225%
FFO PER SHARE (USD)	(0.003)	(0.008)	+61%
EARNINGS PER SHARE (USD)	0.078	0.024	+225%

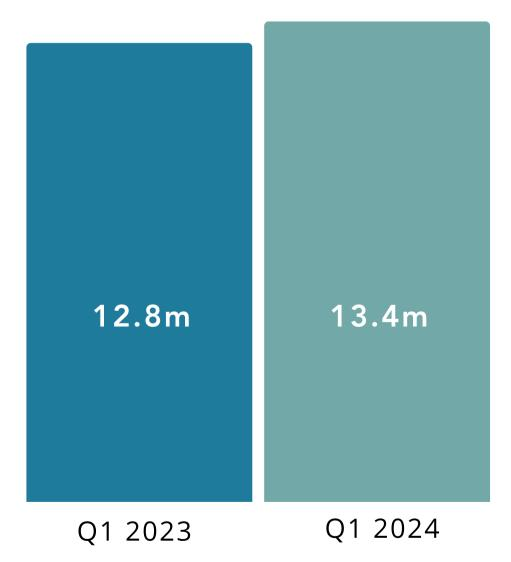


INCOME AND EARNINGS - Q1 2024









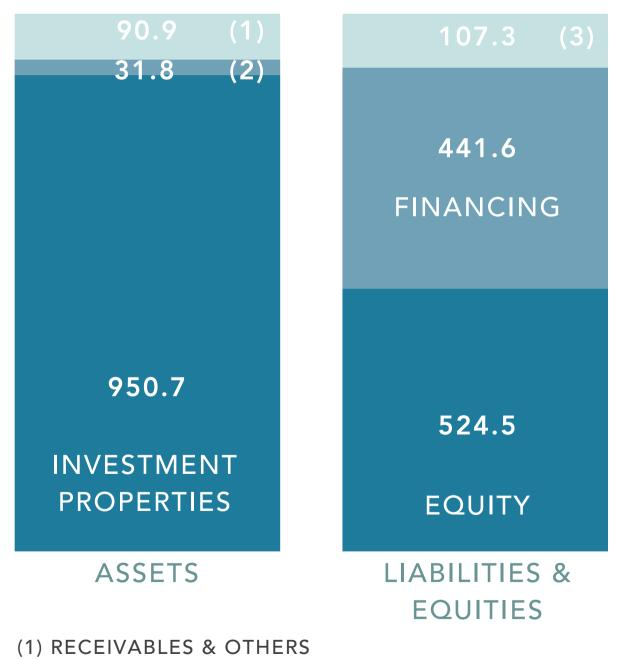
BALANCE SHEET OVERVIEW - Q1 2024

IN USD M, AS AT	31 MAR 2024	31 MAR 2023	VARIANCE
INVESTMENT PROPERTIES – FAIR VALUE	950.7	797.0	+19%
CASH AND CASH EQUIVALENTS	31.8	19.1	+66%
TOTAL ASSETS	1,073.4	916.8	+17%
ISLAMIC FINANCING	441.6	439.9	+0.4%
TOTAL LIABILITIES	548.9	536.6	+2.3%
NET ASSET VALUE	524.5	380.2	+38%
NAV PER SHARE (USD)	1.64	1.19	+38%
FTV (%)*	41%	48%	- 7 p.p.

(*) FINANCING TO ASSET VALUE







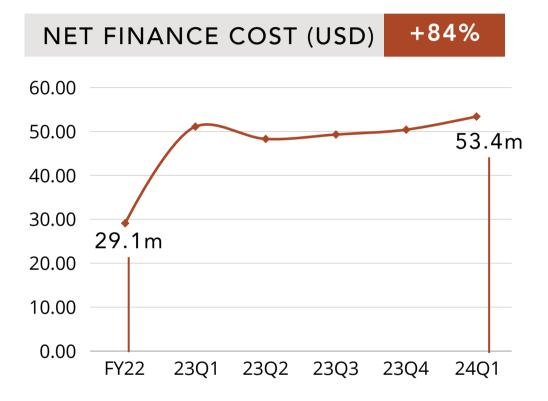
(2) CASH & EQUIVALENT

(3) PAYABLES & OTHERS



The figures presented in this document are annualized unless otherwise stated. Annualization involves projecting financial or statistical data for a period of less than one year into an annual figure for comparison purposes. Please consider this when interpreting the data presented.









QUESTIONS & ANSWERS









To receive and approve the Annual Report and Audited Accounts

ORDINARY RESOLUTION 1: THAT the annual report and the audited accounts of the Company for the year ended 31 December 2023 together with the director's report and auditor's report on those accounts be received, approved and adopted.





To approve the Final Dividend For Year Ended 2022

ORDINARY RESOLUTION 2: THAT the distribution of the Final Dividend For Year Ended 2022 hereby is approved, subject to any regulatory approvals, as follows:

1. the declaration of a final dividend of USD 0.008 per ordinary share, an aggregate of USD 2,553,251 for the financial year ended 31 December, 2022 ("Final Dividend 2022"), with such final dividend to be satisfied wholly, and distributed, by way of an allotment and distribution of newly issued ordinary bonus shares (otherwise known as a scrip dividend) ("Scrip Dividend"), on or before 30 June, 2024 to shareholders on the register as of 14 June, 2024, be approved; and

2. the authority of the Board (or any one of them) to allot and issue the newly issued ordinary bonus shares (as calculated by the Fund Manager) in relation to the Scrip Dividend to shareholders, be approved.



To re-appoint members to the Investment Board

ORDINARY RESOLUTION 3: THAT the re-appointment of Mr. David Savy, Dr. Faisal Alayyan, and Mr. Helal Lootah, the existing members of the Investment Board of the Company, be approved.





To appoint the external auditors

ORDINARY RESOLUTION 4: THAT the appointment of Ernst & Young Middle East as the external auditor of the Company to hold office, until the conclusion of the next Annual General Meeting of the Company, be approved.









THANK YOU FOR YOUR ONGOING SUPPORT AND COMMITMENT TO OUR REIT'S SUCCESS

